Caregiver Distress in the Early Phases of Cancer

RACHELA PELLEGRINO¹, VINCENZO FORMICA^{1,2}, ILARIA PORTARENA¹, SABRINA MARIOTTI¹, ITALIA GRENGA¹, GIROLAMO DEL MONTE³ and MARIO ROSELLI^{1,2}

¹Medical Oncology Unit, Tor Vergata Clinical Center, University of Rome, 00133, Rome, Italy; ²IRCCS San Raffaele, 00163, Rome, Italy; ³IRCCS San Raffaele Rocca di Papa, 00040, Rome, Italy

Abstract. Background: Principal caregivers (PCs) of cancer patients experience high levels of stress that may significantly impact their quality of life (QoL). PCs' QoL during early phases of the disease (when patients were still on chemotherapy) were assessed. Patients and Methods: The PCs of all patients meeting the inclusion criteria (chemotherapy, performance status 0/1) treated at our institution between June 2007 and March 2008 were asked to answer a dedicated questionnaire. Results: One hundred and four PC-patient pairs participated in the study. Most of the caregivers (52%) spent more than 8 h daily caring for the patient, they also frequently reported the occurrence of new psychosomatic disorders, with the most reported symptoms being sleep disruption (24%), headaches (20%) and asthenia (16%). High levels of anxiety and depression were demonstrated in nearly a quarter of the study subjects. In nearly half of the cases, a substantial increase in monthly family expenses and restriction of recreation activities were reported. The overall gravity of the medical situation was perceived as severe by 86% of the PCs. Conclusion: Demonstrable PC QoL impairment occurs even at early phases of disease, therefore intervention strategies for caregivers should be considered early during cancer treatment.

Approximately 2,800,000 new cancer cases are registered in Europe every year (1), with a prevalence of 7,300,000 individuals suffering from cancer. The occurrence of such disease in a person's life, similarly to other serious illnesses, determines an immediate impairment in quality of life (QoL) (2). Both relatives and friends, especially if actively involved in the management of the disease (principal caregivers, PCs), are considered to be a group similarly affected by such a tragic event, as they share a common experience that causes distress.

Correspondence to: Dr. M. Roselli, Tor Vergata Clinical Center, Viale Oxford 81, 00133 Roma, Italy. Tel: +39 0620903544, Fax: +39 0620903806, e-mail: mario.roselli@ptvonline.it

Key Words: Cancer patients, caregiver distress, principal caregiver, quality of life.

Cancer, therefore, is able to invalidate not only the QoL of cancer patients, but also that of their closest caregivers (3-7). Previous studies have demonstrated that PCs may experience changes in their social roles, limitations of activities, psychological distress, and impaired physical health due to the burden of caring (8, 9). Moreover, cancer may perturb daily family life and its organisation and affect long-term personal projects (10, 11).

Nonetheless, studies with conflicting results have been published. In a paper by Kim *et al.* (12), significant levels of depressive symptoms in spouses of people with lung cancer were not demonstrated. Even more intriguing, an improvement in self-worth and personal satisfaction while providing care has been reported (13-15). In contrast, other authors assert that depression in PCs may be even more severe than that of the patients themselves. Wagner *et al.*, found that husbands of women with cancer more frequently experienced poorer mental health compared to husbands of women with chronic illnesses other than cancer (16).

QoL is a multidimensional concept, it is therefore reasonable to hypothesize that negative consequences of caregiving may manifest both as physical (i.e. pain, fatigue, sleep disturbance) and as psychological (i.e. depression, anxiety) symptoms and such symptoms may have a negative impact on the functional status and QoL of PCs, as well as on their ability to provide care. The burden of non-professional caregiving addressed to patients with cancer has been studied with regard to the effect on the physical (17, 18), psychological (17-21) and financial (22-26) well-being of PCs. Some of these studies have reported the mobilization of all family financial resources to pay for cancer treatment (24, 27) and this might be further complicated if a reduction in the income of PCs occurs (26). Moreover, a substantial reduction in social and leisure activities has been documented and, if the caregiver is a parent, childcaring can also be compromised (28).

It has been consistently reported that a high percentage of PCs dealing with patients in an advanced state of illness experience a variety of symptoms at a clinically meaningful level. Such symptoms may have a negative impact on the functional status and QoL of PCs. Few studies have investigated

0250-7005/2010 \$2.00+.40 4657

the health disruption to PCs other than psychological distress. Data on physical functioning of PCs are scarce. Kiecolt-Glaser *et al.* (29) demonstrated that peripheral blood leucocytes from caregivers may produce significantly less interleukin-1 in response to lipopolysaccharide stimulation compared to controls. Previous studies have shown that the approach to patients with cancer cannot be separated from that to their families and PCs, especially considering that their QoL can be naturally influenced (30, 31).

Moreover it has been demonstrated that psychological support offered to cancer patients also has a beneficial effect on the respective caregiver and vice versa (32, 33) and studies on psychologically fragile caregivers showed that they may significantly hamper the patient's medical management (34, 35). Some studies have focused on patients in the 'acute' phase (within 2 years of diagnosis). Very little information is available on the OoL of PCs at the cancer onset when the patients' clinical characteristics are not impaired, as most published data refer to patients on palliative care or who are terminally ill with an ECOG performance status (PS)>2. The purpose of the present study was to assess caregivers QoL at the very beginning of the 'acute' phase (i.e. within three months of diagnosis) when the patients were still on chemotherapy, with a PS of 0/1, in order to investigate whether psychological distress at that time may precociously influence QoL of PCs.

Patients and Methods

Participants and setting. Patients and their PCs referred to the Medical Oncology Unit, 'Tor Vergata' Clinical Center, University of Rome between June 2007 and March 2008 were evaluated for study eligibility. The inclusion criteria were: patients on an active antineoplastic treatment; interval between cancer diagnosis and study enrolment not greater than three months and patients ECOG PS ≤1. All patients were required to identify their PC at study entry and signed written informed consent. Eligible PCs criteria were identified as: age ≥18 years; ability to read and ability to understand and sign a specific informed consent written in Italian.

For both the patients and PCs basic demographics were recorded (age, sex, education level, type of family relationship). Data on the tumour primary site and type of treatment were also collected.

All the study procedures were in accordance with the Helsinki Declaration (2000) of the World Medical Association.

Procedure. All the PCs were asked to complete a self-report (36) questionnaire developed to investigate QoL of caregivers of terminally ill patients. The questionnaire consisted of two investigational areas: QoL of PCs and the impact of the cancer diagnosis on the family's economic stability (PCs roughly rated the percentage increase of family monthly expenses caused by the 'cancer event' as compared to 'pre-cancer' era). The first section was further expanded as: the physical and functional area of PCs (investigating: time spent caregiving the patient and the occurrence of new psychosomatic symptoms); the psychological-emotional area (PCs were asked to 'monitor their mood' during the study and register the number of episodes a week of 'intense' anxiety, depression, fear and irritability)

and the social-relational area (PCs were asked to grade on a 4-point Likert scale the extent of restrictions [1, no restriction; 2, considerable restriction; 3, very considerable restriction; 4, total restriction] of ten major daily life activities/interests: personal care, aesthetic care, relaxation, entertainment, vacations, time spent with friends, amusements, social events, time spent with partner, time spent with family.

Questionnaires were completed within three months of diagnosis.

Statistics. Statistical Package for Social Science (SPSS) software v13.0 was used for both descriptive and inferential statistical analyses. Multiple Pearson correlation was used to analyse correlation between categorical variables, and the Mann-Whitney test was applied to investigate PCs categories at risk of developing mood alteration.

Results

PC and patient characteristics. Among 203 screened patients, 150 met the inclusion criteria. Out of the 150 patient/PC subject pairs contacted for study participation, 104 agreed to participate in the present trial. Twenty-two percent of the patients were receiving adjuvant and 14% neoadjuvant treatment and 64% were being treated for metastatic disease.

Most of the enrolled patients and PCs were women (24% males and 76% females for patients, 43% males and 57% females for PCs), with a median age of 60 years (range 31-76) and 45 years (range 21-75) for patients and PCs, respectively (the characteristics are summarized in Table Ia and Ib). The PCs included in the study were mostly women (57%) and took care of predominantly female patients (88%); also the female PCs took care mostly of female patients but in a lower percentage (64%).

With respect to the type of family relationship, most of the PCs were offspring or spouses (80% of the total), almost all the PCs (96% of cases) had a medium-high education level (at least secondary school).

The most represented tumour primary sites were breast, lung and colorectum, and 64% of the patients were treated for metastatic disease.

QoL of PCs. Physical-functional area: As depicted in Figure 1, most of the PCs fell into the extreme classes of "time spent caring for the patient", i.e. 37% in the group spending less than 4 hours a day and 44% in the group spending more than 12 hours a day, suggesting a dichotomous distribution (either a lot of time or little time spent in caregiving). The results were comparable when the gender and age (> and <45 years) of PCs were analysed separately (p-values not statistically significant, data not shown). Interestingly, the type of relationship between the patient and the PC significantly influenced this distribution, with 68% of spouses spending more than 12 hours as compared to 32% of the other types of PC (p<0.001).

The PCs frequently reported the occurrence of new psychosomatic disorders, as shown in Figure 2. For the occurrence of a new psychosomatic disorder to be considered

Table I. Study subjects' characteristics.

Age (years)	Median	45
	Standard deviation	14.87
Gender	Female	57%
	Male	43%
Type of family		
relationship	Parent	4%
	Spouse	44%
	Offspring	36%
	Brother/sister	4%
	Friend	5%
	Son-in-law/daughter-in-law	8%
Education level	Primary school	4%
	Secondary school	32%
	High school	36%
	University	28%
b. Patients (n=104)		
Age (years)	Median	60
	Standard deviation	14.87
C 1	г 1	700

Median	60	
Standard deviation	14.87	
Female	76%	
Male	24%	
Breast	24%	
Lung	14%	
Colorectum	24%	
Pancreas	11%	
Prostate cancer	3%	
Other**	24%	
Adjuvant	22%	
Neoadjuvant	14%	
Metastatic disease	64%	
	Standard deviation Female Male Breast Lung Colorectum Pancreas Prostate cancer Other** Adjuvant Neoadjuvant	

^{*}Including biliary tract; **including ovary, stomach and kidney.

as notable, an average of 2 or more 'acute' episodes a week had to be recorded (over a monitored period of at least 1 month). By this definition, 37% of the PCs reported the occurrence of at least one new psychosomatic disorder, with the most frequent being headaches, asthenia and sleep disruption. Interestingly, there was no statistically significant correlation between the occurrence of a new psychosomatic disorder and the time spent in caregiving (see Table II).

Psychological-emotional area: Frequent mood alterations were also observed in the study PCs, with half of them reporting at least one of the adverse emotional states investigated in the questionnaire (irritability, fear, depression, anxiety) at a significant level (≥2 'acute' episodes/week). Anxiety, as shown in Figure 3, was the most frequently reported mood alteration (28% of cases). Multiple mood alterations (2 or more among irritability, fear, depression, anxiety) were reported by 17% of the PCs.

Social-relational area: A significant restriction (scores 3-4 on a 4-point Likert scale) in lifestyle was reported by the study

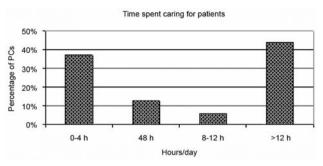


Figure 1. Time spent by principal caregivers (PCs) in daily care of the patients.

PCs. Overall more than 50% of the PCs reported a restriction of their usual lifestyle (see Figure 4) (at least one of the investigated life activities/interests restricted), with most sacrificed activities being vacations, amusements, participation in social events, time spent with friends and personal care. A less affected area was time spent with the family, that generally increased with the occurrence of the 'cancer event'.

Evaluation of the overall gravity of the situation. At the end of the questionnaire, the PCs were asked to rate the overall gravity of the situation using a 4-point Likert scale (from no gravity to severe gravity). Overall the situation was perceived as severe by 86% of the caregivers (Figure 5).

Impact of cancer diagnosis on family economic stability. An increase of 10% or more in family monthly expenses was reported by approximately half of the PCs (44%), with 8% reporting an increase greater than 50% (Figure 6). The main reported reasons for this expenditure increase were travelling costs for medical purposes (medical visits to hospital or other medical institutions) and costs of care drugs for side-effects of chemotherapy.

Correlation analysis. Correlation was investigated between different PC and patient subgroups taking into account: PC age, PC education level, patient age, hours spent by PCs in caregiving, psychosomatic symptoms reported by PCs, mood alterations of PCs and social-relational restrictions of PCs. According to the Pearson correlation analysis (Table II), the mood alterations of PCs significantly correlated with the hours spent in caregiving, the social-relational restrictions and the psychosomatic symptoms reported by the PCs. Furthermore, there was a statistically significant impact of age of both PCs and patients on the hours spent by the PCs in caregiving and the psychosomatic symptoms reported by the PCs, respectively. Spearman rank correlation analysis was used to analyse correlation between the type of relationship between the PC and the patient and reported mood alterations. A trend towards

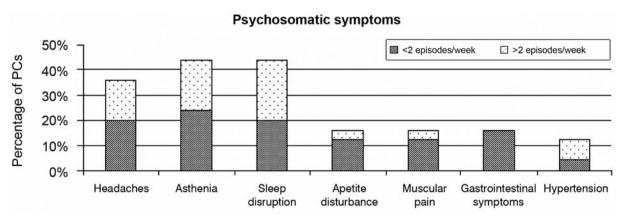


Figure 2. New psychosomatic disorders suffered by principal caregivers (PCs) during the caregiving.

an increased risk of developing mood deterioration was found in spouses compared to the other types of PCs, with borderline statistical significance (p=0.07).

Discussion

In the present study, several particular aspects emerged in the profile of the PCs of cancer patients on chemotherapy. The male:female ratio was approximately unity, indicating that in spite of what is commonly believed, the probability of a PC being a male was approximately the same as of being a female. A typical PC profile was defined as female by Robinson *et al.* (37). This discrepancy could have been due to a cultural change in contemporary society. Historically caregiving was attributed to women, yet nowadays they are increasingly involved in demanding employment requiring an amount of time comparable to that spent by men. It was therefore not surprising that gender was evenly distributed between the PCs.

The median age (45 years; SD 14.87) of the PCs in the present dataset was not different from that reported in other studies (37), nor were the main types of family relationship between the PC and patient (44% spouse, 36% offspring), the latter confirming close relatives as having a central role in caregiving, with patients finding their main support within their families (37).

Considering that all the patients had a good PS and were at the beginning of their 'cancer history' as per the selection criteria, the hours spent in caregiving were expected to be relatively low. On the contrary, as many as 52% of the PCs spent more than 8 h in caregiving. This was obviously not on account of the patient's 'complicated' clinical condition, but possibly because the 'entrance' of such a life-changing event (the cancer) into the lives of patients and PCs occasioned a disruption in the usual daily organisation of the family requiring a new 'balance' in life activities and individual family member roles.

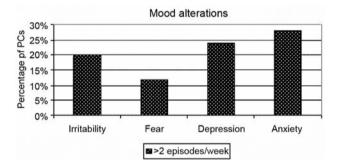


Figure 3. Adverse emotional states suffered by principal caregivers (PCs) during the caregiving.

While 52% of the PCs reported a limitation in at least one of their usual activities, with vacations, attendance at social events, friendships and personal care being the most sacrificed, in contrast the time spent with family members was not altered, in accordance with data reported by Sales (38) where family members were regarded as the main psychological support resource.

Poor health status has been reported in previous studies ranging from 0% to 40% of PCs and was mainly associated with older ages (37, 39). In the literature, the most reported disturbances among patients' relatives have been depression, anxiety and other psychosomatic symptoms (38, 40). In a study by Ell and co-workers (40) 12% of PCs developed stress and anxiety during the first year of caregiving. In the present study, just a few months after disease diagnosis, a high percentage of the PCs had mood changes, especially an increase in anxiety and depression. Even though in the present study no new pathological conditions (ictus, MI *etc.*) were diagnosed in the PCs during the study period, in a high percentage of cases, a significant (*i.e.* >2 episodes a week) increase of psychosomatic symptoms was observed (headache, asthenia, sleep disruption,

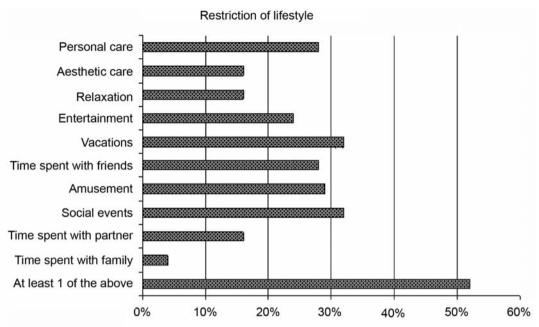


Figure 4. Perception of the principal caregivers as to the modification/reduction of some daily activities.

Table II. Multiple Pearson correlation analysis of subject characteristics and QoL.

	PC age	PC education level	Patient age	Hours spent in caregiving	Psychosomatic symptoms	Mood alteration	Social-relation restriction
PC age							
Correlation coefficient		-0.25	0.28	0.58	-0.14	0.12	0.09
Significance level p-value		0.01	0.01	0.01	0.14	0.22	0.32
PC education level							
Correlation coefficient	-0.25		0.20	-0.41	-0.05	-0.11	0.16
Significance level p-value	0.01		0.04	0.01	0.58	0.28	0.09
Patient age							
Correlation coefficient	0.28	0.20		-0.15	-0.22	-0.09	0.02
Significance level p-value	0.01	0.04		0.14	0.03	0.36	0.81
Hours spent in caregiving							
Correlation coefficient	0.58	-0.41	-0.15		-0.09	0.29	-0.12
Significance level p-value	0.01	0.01	0.14		0.35	0.01	0.24
Psychosomatic symptoms							
Correlation coefficient	-0.14	-0.05	-0.22	-0.09		0.35	0.51
Significance level p-value	0.14	0.58	0.03	0.35		0.01	2.15
Mood alteration							
Correlation coefficient	0.12	-0.11	-0.09	0.29	0.35		0.21
Significance level p-value	0.22	0.28	0.36	0.01	0.01		0.03
Social-relation restriction							
Correlation coefficient	0.09	0.16	0.02	-0.12	0.51	0.21	
Significance level p-value	0.32	0.09	0.81	0.24	2.15	0.03	
Number of patients	104	104	104	104	104	104	

anxiety, depressive mood, fear and irritability). Further investigations revealed that the elderly, compared to the young PCs, spent more time in caregiving and complained more frequently and to a greater extent of mood changes. This was usually associated with an increase of reported somatic

disorders. The presence of emotional disorders was also significantly related to the reduction of usual life activities. Although not statistically significant, in this study, a higher risk of developing emotional disorders was shown when the PC was the spouse, in agreement with a previous report (41).

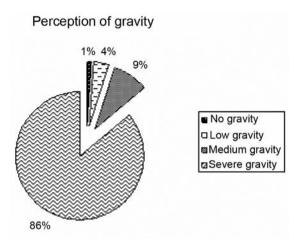


Figure 5. Perception of the principal caregivers of the gravity of the situation.

The present results, in keeping with previously reported data, may help provide an identikit of PCs at higher risk of health deterioration, *i.e.* female (42), spouse (43), with poor health (42-44), elderly (44) and able to face difficult situations (43, 45) who could be selected as candidates for targeted support programmes.

The present study confirmed that the approach to cancer patients cannot be separated from the approach to their families, and in particular to the PC, as their QoL is mutually influenced (30, 31).

Contrary to other studies (46-48), only a small percentage of the present subjects reported a relevant increase in additional medical expenses due to the disease, probably due to the Italian health system that broadly covers medical expenses.

In conclusion, a demonstrable reduction in PC QoL occurs even during the early phases of cancer and new psychosomatic symptoms and anxiety are reported as the most debilitating changes. Intervention strategies including psychological interventions for PCs should be considered earlier during cancer treatment in order to prevent psychological disturbances from arising and becoming chronic and less sensitive to therapies. Such interventions might provide PCs with adequate tools to face the 'cancer event' and help them adapt to new stressors.

Acknowledgements

The present study was carried out within the PhD program in the experimental physiopathology – Oncology Rehabilitation Program, 'Tor Vergata' University of Rome.

References

- 1 Parkin DM, Bray F, Ferlay J and Pisani P: Global Cancer Statistics, 2002. CA Cancer J Clin 55: 74-108.
- 2 Invernizzi G, Bressi C and Comazzi AM: La famiglia del malato neoplastico. Piccin (ed.), Nuova Libreria, 1992.

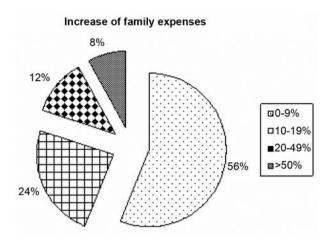


Figure 6. Percentage increase in family expenditure in the early phase of cancer treatment.

- 3 Hodges LJ, Humphris GM and Macfarlane G: A meta-analytic investigation of the relationship between the psychological distress of cancer patients and their carers. Soc Sci Med 60: 1-12, 2005.
- 4 Nijboer C, Tempelaar R, Sanderman R *et al*: Cancer and caregiving: the impact on the caregiver's health. Psycho-Oncology 7: 3-13, 1998.
- 5 Siegel K, Raveis VH, Houts P *et al*: Caregiver burden and unmet patient needs. Cancer *68*: 1131-1140, 1991.
- 6 Bowman KF, Rose JH and Deimling GT: Appraisal of the cancer experience by family members and survivors in long-term survivorship. Psycho-Oncology 15: 834-845, 2006.
- 7 Morris ME, Grant M and Lynch JC: Patient-reported family distress among long-term cancer survivors. Cancer Nurs 30(1): 1-8, 2007.
- 8 Given BA, Given CW and Kozachik S: Family support in advanced cancer. CA Cancer J Clin 51: 213-231, 2001.
- 9 Wyatt GK, Friedman L, Given CW and Given BA: A profile of bereaved caregivers following provision of terminal care. J Palliat Care 15: 13-25, 1999.
- 10 Schmer C, Ward-Smith P, Latham S and Salacz M: When a family member has a malignant brain tumor: the caregiver perspective. J Neurosci Nurs 40(2): 78-84, 2008.
- 11 Edvardsson T and Ahlstrom G: Being the next of kin of a person with a low-grade glioma. Psychooncology *17*(*6*): 584-591, 2008.
- 12 Kim Y, Duberstein PR, Rensen SS and Larson MR: Levels of depressive symptoms in spouses of people with lung cancer: effects of personality, social support, and caregiving burden. Psychosomatics 46: 2, 2005.
- 13 Cadell S, Regehr C and Hemsworth D: Factors contributing to posttraumatic growth: a proposed structural equation model. Am J Orthopsychiatry 73: 279-287, 2003.
- 14 Kim Y, Schulz R and Carver CS: Benefit-finding in the cancer caregiving experience. Psychosom Med *69*: 283-291, 2007.
- 15 Folkman S, Chesney MA and Christopher-Richards A: Stress and coping in caregiving partners of men with AIDS. Psychiatr Clin North Am *17*: 35-53, 1994.
- 16 Wagner CD, Bigatti SM and Storniolo AM: Quality of life of husbands of women with breast cancer. Psychooncology 15: 109-120, 2006.

- 17 Haley WE, LaMonde LA, Han B *et al*: Family caregiving in hospice: effects on psychological and health functioning among spousal caregivers of hospice patients with lung cancer or dementia. Hosp J *15*(*4*): 1-18, 2001.
- 18 Schulz R and Beach SR: Caregiving as a risk factor for mortality: the Caregiver Health Effects Study. JAMA 282(23): 2215-2219, 1999.
- 19 Goldstein NE, Concato J, Fried TR et al: Factors associated with caregiver burden among caregivers of terminally ill patients with cancer. J Palliat Care 20(1): 38-43, 2004.
- 20 Rossi Ferrario S, Cardillo V, Vicario F et al: Advanced cancer at home: caregiving and bereavement. Palliat Med 18(2): 129-136, 2004
- 21 Schulz R, Beach SR, Lind B et al: Involvement in caregiving and adjustment to death of a spouse: findings from the caregiver health effects study. JAMA 285(24): 3123-3129, 2001.
- 22 Hayman J, Langa K, Kabeto MU et al: Estimating the cost of informal caregiving for elderly patients with cancer. J Clin Oncol 19(13): 3219-3225, 2001.
- 23 Grunfeld E, Coyle D, Whelan T et al: Family caregiver burden: results of a longitudinal study of breast cancer patients. CMAJ 170(12): 1795-1801, 2004.
- 24 Covinsky KE, Goldman L, Cook EF et al: The impact of serious illness on patients' families. SUPPORT Investigators. Study to Understand Prognoses and Preferences for Outcomes and Risks of Treatment. JAMA 272(23): 1839-1844, 1994.
- 25 Chen ML, Chu L and Chen HC: Impact of cancer patients'quality of life on that of spouse caregivers. Support Care Cancer 12(7): 469-475, 2004.
- 26 Covinsky KE, Eng C, Lui LY et al: Reduced employment in caregivers of frail elders: impact of ethnicity, patient clinical characteristics, and caregiver characteristics. J Gerontol A Biol Sci Med Sci 56(11): M707-713, 2001.
- 27 Yun YH, Rhee YS, Kang IO et al: Economic burdens and quality of life of family caregivers of cancer patients. Oncology 68(2-3): 107-114, 2005.
- 28 Glajchen M: The emerging role and needs of family caregivers in cancer care. J Support Oncol 2(2): 145-155, 2004.
- 29 Kiecolt-Glaser JK, Marucha PT, Malarkey WB, Mercado AM and Glaser R: Slowing of wound healing by psychological stress. Lancet 346(8984): 1194-1196, 1995.
- 30 Rossi Ferrario S and Zotti AM: New psychological trends in the management of the chronic and severe respiratory patients. Advances in Rehabilitation 7: 309-320, 1999.
- 31 Nijboer C, Triemstra M, Tempelaar R et al: Determinants of caregiving experiences and mental health of partners of cancer patients. Cancer 86(4): 577-588, 1999.
- 32 Papadopoulos A, Vrettos I, Kamposioras K, Anagnostopoulos F, Giannopoulos G, Pectasides D, Niakas D and Economopoulos T: Impact of cancer patients' disease awareness on their family members' health-related quality of life: a cross-sectional survey. Psychooncology 2010.
- 33 Zwahlen D, Hagenbuch N, Carley MI, Jenewein J and Buchi S: Posttraumatic growth in cancer patients and partners – effects of role, gender and the dyad on couples'posttraumatic growth experience. Psychooncology 19(1): 12-20, 2010.

- 34 Northouse L, Templin T and Mood D: Couples' adjustment to breast disease during the first year following diagnosis. J Behav Med 24(2): 115-136, 2001.
- 35 Segrin C, Badger T, Dorros SM, Meek P and Lopez AM: Interdependent anxiety and psychological distress in women with breast cancer and their partners. Psychooncology *16*(7): 634-643, 2007.
- 36 Corli O, Pizzuto M, Marini MG and Nastri A: La famiglia e il malato terminale: analisi di problemi, difficoltà e soluzioni relative alle famiglie che accudiscono un malato in fase avanzata di malattia inguaribile. Centro Studi e Ricerche, Osservatorio Cure Palliative, Progetto 2004.
- 37 Robinson KD, Angeletti KA, Barg FK et al: The development of a Family Caregiver Cancer Education Program. J Cancer Educ 13(2): 116-121, 1998.
- 38 Sales E: Psychosocial impact of the phase of cancer on the family: an updated review. J Psychosocial Oncol 9(4): 1-18, 1992.
- 39 Randal T: Spouses of the chronically ill help each other cope. JAMA 269(19): 2486, 1993.
- 40 Ell K, Nishimoto R, Mantell J and Hamovitch M: Longitudinal analysis of psychological adaptation among family members of patients with cancer. J Psychosom Res 32(4-5): 429-438, 1988.
- 41 Rhee YS, Yun YH, Park S *et al*: Depression in family caregivers of cancer patients: the feeling of burden as a predictor of depression. J Clin Oncol *26*(*36*): 5890-5895, 2008.
- 42 Grov EK, Dahl AA, Moum T and Fossa SD: Anxiety, depression, and quality of life in caregivers of patients with cancer in late palliative phase. Ann Oncol *16*: 1185-1191, 2005.
- 43 Tang ST, Li CY and Liao YC: Factors associated with depressive distress among Taiwanese family caregivers of cancer patients at the end of life. Palliat Med 21: 249-257, 2007.
- 44 Doorenbos AZ, Given B, Given CW *et al*: The influence of end-oflife cancer care on caregivers. Res Nurs Health *30*: 270-281, 2007.
- 45 Sherwood PR, Given BA, Given CW *et al*: The influence of caregiver mastery on depressive symptoms. J Nurs Scholarsh *39*: 249-255, 2007.
- 46 Kim P: Cost of cancer care: the patient perspective. J Clinic Oncol 25(2): 228-232, 2007.
- 47 Borre M, Nerstrøm B and Overgaard J: The dilemma of prostate cancer a growing human and economic burden irrespective of treatment strategies. Acta Oncol 36(7): 681-687, 1997.
- 48 Sherwood PR, Donovan HS, Rosenzweig M *et al*: A house of cards: the impact of treatment costs on women with breast and ovarian cancer. Cancer Nurs *31*(*6*): 470-477, 2008.

Received July 16, 2010 Revised October 1, 2010 Accepted October 4, 2010